

Corporations Tax 33 King Street West PO Box 620 Oshawa ON L1H 8E9

CT23 Corporations Tax and For taxation years commencing after May 4, 1999 nnual Return

Corporations Tax Act - Ministry of Finance (MOF)
Corporations Information Act - Ministry of Government Services (MGS)

This return is a combination of the Ministry of Finance (MOF) CT23 Corporations Tax Return and the Ministry of Government Services (MGS) Annual Return. Page 1 is a common page required for both returns. For tax purposes, depending on which criteria the corporation satisfies, it must complete either the Exempt from Filing (EFF) declaration on page 2 or file the CT23 Return on pages 3 - 18, together with the applicable schedules on pages 19-22. Corporations

that <u>do not</u> meet the EFF criteria but <u>do</u> meet the Short-Form criteria, may request and file the CT23 Short-Form Return (see page 2). The Annual Return (common page 1 and MGS Schedules A or K on pages 23 and 24) contains non-tax information collected under the authority of the Corporations Information Act for the purpose of maintaining a public database of corporate information. This return must be completed by Ontario share-capital corporations or Foreign-Business share-capital corporations that have an extra-provincial licence to operate in Ontario. Page 1 of 24 MGS Annual Return Required?(Refer to guide) Ontario Corporations Tax Account No. (MOF) Corporation's Legal Name (including punctuation) and Mailing Address This CT23 Return covers the Taxation Year month day Start End year month Date of Incorporation or Amalgamation Date Has address changed since last filed CT23 Return? Yes of Change Registered/Head Office Address Ontario Corporation No. (MGS) Location of Books and Records Canada Revenue Agency Business No. If applicable, enter Name of person to contact regarding this CT23 Return Telephone No. Fax No. Jurisdiction Incorporated Address of Principal Office in Ontario (Extra-Provincial Corporations only) (MGS) If not incorporated in Ontario, indicate the date Ontario business activity commenced and ceased: day Commenced day Ceased Former Corporation Name (Extra-Provincial Corporations only) Not Applicable (MGS) (Not Applicable) ▶ Preferred Language / Langue de préférence No. of Schedule(s) Information on Directors/Officers/Administrators must be completed on MGS English French Schedule A or K as appropriate. If additional space is required for Schedule A, anglais only this schedule may be photocopied. State number submitted (MGS). ▶ Ministry Use If there is no change to the Directors'/Officers'/Administrators' information previously No submitted to MGS, please check this box. Schedule(s) A and K are not required (MGS). Change Certification (MGS) I certify that all information set out in the **Annual Return** is true, correct and complete. Name of Authorized Person (Print clearly or type in full) Other individuals having knowledge

Officer

Director

Title:

Note: Sections 13 and 14 of the Corporations Information Act provide penalties for making false or misleading statements or omissions.

of the affairs of the Corporation

Toucher Verrand	Exempt From Filing (EFF)
Taxation Year End year month day	Corporations Tax Return Declaration
	Page 2 of 24
Corporation's Legal Name	Ontario Corporations Tax Account No. (MOF)
I,	declare that:
(Please print name in full) The above corporation satisfies all of the exempt from fil qualifies under the <i>Corporations Tax Act</i> as exempt from	ling criteria (a) through (f) below for the taxation year and therefore n filing an Ontario Corporations Tax Return.
Criteria for exempt from filing status:	
a) has filed a federal Income Tax Return (T2) with Canada Reve	enue Agency for the taxation year;
b) had no Ontario taxable income for the taxation year (subject	t to the provisions in NOTE 2 below);
c) had no Ontario Corporations Tax payable for the taxation ye	ear;
shares owned by Canadian residents as defined by the Inco	· · · · · · · · · · · · · · · · · · ·
	r as part of an associated group whose assets exceed \$5 million or
whose total revenues exceed \$10 million for the taxation ye	ar).
	ute the filing of a Corporations Tax Return under section 75 of the Corporations Tax Act.
Signature Title/Relationship to Corporation	on Telephone Number Date
can result in a penalty and/or fine. NOTE 2: EFF corporations filing losses to be carried back and appliant the related schedules for the taxation year of the loss at	on only is being submitted at this time. In cases where the annual return,
Corporation's Mailing Address	
1. Corporation's Maining Address	2 Ontaria Corneration No.
	2. Ontario Corporation No. (MGS) 3. Canada Revenue Agency Business No.
	If applicable, enter
	rporations Tax Return Declaration form for each taxation year fer the end of its taxation year, to the address shown at the top of Page 1.
and the corporation is exempt from ming, internet of montains at	tor the character year, to the address shown at the top of rage 1.
you check "Yes" to <u>ALL</u> of the following criteria you are eligible to o obtain a copy, contact the Ministry of Finance at the numbers list	
Yes No a) The corporation is a Canadian-controlled	d private corporation (CCPC) throughout the taxation year.
Indicate Share Capital with full	
voting rights owned by Canadian Residents	(nearest whole percentage)
b) The corporation's taxable income for the with less than 51 weeks, taxable income	taxation year is \$200,000 or less. For a taxation year must be grossed-up. (Refer to guide.)
c) The corporation is NOT a member of a p group of corporations during the taxation	partnership/joint venture or a member of an associated a year.
assets are each \$1,000,000 or less and the corporation's taxation year ends on assets are each \$1,500,000 or less and	or after January 1, 2000 and its gross revenue and total the corporation is not a financial institution; OR or after January 1, 2001, and its gross revenue and total the corporation is not a financial institution.
	redit other than the Incentive Deduction for Small Business ucation Tax Credit (CETC) or Graduate Transitions Tax Credit(GTTC).
f) The corporation's Ontario allocation factor	r is 100%.
	ending on or after January 1, 2000 and that are NOT subject to the Corporate x Return if the corporation checks "Yes" to (a), (b), (c), (e) and (f) above.

CT23 Corporations Tax Return

Identification continued (for CT23 filers only)

Type of (Corporation – Please check	if applicable in sections 1 & 2	Ontario Retail Sales Tax Vendor Permit No. (use Head Office no.)
1 1	Canadian-controlled Private (CCPC) all year (Generally a private corporation of which 50% or more shares are owned by Canadian residents.) (fed.s.125(7)(b))	ar	if applicable, enter
2	Other Private		(use Head Office no.)
3	Public		if applicable, enter
4	Non-share Capital	Share Capital with full voting rights (nearest percent)	
5	Other (specify) ▼	owned by Canadian Residents	Specify major business activity
2	Family Farm Corporation s.1 (2)	12 Non-resident ship or aircraft under reciprocal agreement with Canada s.28(b)	
	Family Fishing Corporation s.1 (2)	14 Bare Trustee Corporation	
	Mortgage Investment Corporation s.47	15 Branch of Non-resident s.63(1)	
	Credit Union s.51	16 Financial institutions prescribed by	
	Bank Mortgage Subsidiary s.61 (4)	Regulation only	
Г	Bank s.1 (2)	17 Investment Dealer	
	Loan and Trust Corporation s.61 (4)	18 Generator of electrical energy for sale or producer of steam for use in the generation	
	Non-resident Corporation s.2(2)(a) or (b)	of electrical energy for sale 19 Hydro successor, Municipal Electrical Utility	
9	Non-resident Corporation s.2(2)(c)	or subsidiary of either	
10	Mutual Fund Corporation s.48	20 Producer and seller of steam for uses other than for the generation of electricity	
11	Non-resident owned investment Corporation s.49	Is 21 Insurance Exchange s.74.4	
Please ch	eck (√) box(es) if applicable:		
First Y	ear of Filing	Final Taxation Year up to Dissolution (wind-up)	Transfer or Receipt of Asset(s) involving a corporation having a Canadian permanent
Amend	ded Return	Final Taxation Year before Amalgamation	establishment outside Ontario
Tavatio	va Vaar End has sharred Canada Bayanya	Floating Fiscal Year End	Acquisition of Control fed s. 249(4) Date Control was acquired
	on Year End has changed - Canada Revenue y approval required		year month day
Was the c	orporation inactive throughout the taxation y	ear?	Yes No
Has the co	orporation's Federal T2 Return been filed wi	th the Canada Revenue Agency?	
Are you re	questing a refund due to: the Carry-back of	a Loss?	
	an Overpayment?		
	a Specified Refur	dable Tax Credit?	
Are you a	Member of a Partnership or Joint Venture?		

Income Tax	CT23	Page 4 of 24
Allocation – If you carry on a business through a permanent establishment in a jurisdiction outside Ontario, you may allocate that portion of taxable income deemed earned in that jurisdiction, to that jurisdiction (s.39) (Inter.Bulletin 2617). Attach a schedule (or a copy of federal T2 SCH 5) showing allocation of gross revenue, salaries and wages, including applicable percentages.		DOLLARS ONLY
Net Income (loss) for Ontario purposes (per reconciliation schedule, page 16)	+ From 690	•
Subtract: Charitable donations.	- 1_	•
Subtract: Gifts to Her Majesty in right of Canada or a province and gifts of cultural property (Attach schedule)	- 2	•
Subtract: Taxable dividends deductible, per federal T2 SCH 3	_ 3	•
Subtract: Ontario political contributions (Attach schedule)	- 4	•
Subtract: Federal Part VI.1 tax	- 5	•
Subtract: Prior years' losses applied – Non-capital losses	– From 704	•
Net capital losses From 715 X rate	_ 714	•
Farm losses	- From 724	•
Restricted farm losses	- From 734	•
Limited partnership losses	- From 754	•
Taxable Income (Non-capital loss)	= 10	•
Addition to taxable income for unused foreign tax deduction for federal purposes		
7. 1. 1. 1. 1. 1. 1. 1. 1. 1. 1. 1. 1. 1.		
Taxable Income Number of Days in Taxation Year Days before Taxable Income		
Maý 2, 2000 Total Days		
From 10 (or 20 if applicable) • X 30 •	= + 23	
Days after May 1, 2000 and before Jan 1, 2001	s	
From 10 (or 20 if applicable) • X 30 •	= + 25	•
Ontario Allocation		
Days after Total Days Dec. 31, 2000		
From 10 (or 20 if applicable)	= + 27	•
Ontario Allocation		
Income Tax Payable (before deduction of tax credits) 23 + 25 + 27	= 40	
Incentive Deduction for Small Business Corporations (IDSBC) (s.41)		
(If this section is not completed, the IDSBC will be denied.)		
Did you claim the federal Small Business Deduction (fed.s.125(1)) in the taxation year or would you have federal Small Business Deduction had the provisions of fed.s.125(5.1) not been applicable in the taxation	claimed the	Yes No
	year? (v	,
Income from active business carried on in Canada for federal purposes (fed.s.125(1)(a))		
Add: Losses of other years deducted for federal purposes (fed.s.111) + 52		
Subtract: Losses of other years deducted for Ontario purposes (s.34)		
= • 54	•	
Federal Business limit for the year before the application of fed.s.125(5.1) (not exceeding \$200,000) (Attach federal T2 SCH 23 if associated) + 55		
Add: Ontario enhancement of federal business limit		
Number of Days in Taxation Year		
Days after May 1, 2000 and		
40,000 X before Jan 1, 2002 Total Days + 73		
X From 55 ÷ 200,000 = + 42		
Days after Dec. 31, 2001 and		
before Jan 1, 2003 Total Days		
80,000 X 69 ÷ 73		
÷ 200,000 = + 43		
Ontario enhancement of federal business limit 42 + 43 =		
Business Limit for Ontario purposes 55 + 44 =	•	
Income eligible for the IDSBC	• = 60	
*Ontario Allocation Least of 50], 54 of		
*Note: Ontario Allocation for IDSBC purposes may differ from 30 if Taxable Income is allocated to foreign jurisdictions. See special rul continued on Page 5	es (s.41(4)).	

Corporation's Legal Name Ontario	Corporations Tax Account No. (MOF)	axation Year End	C123	Page 5 of 24
				DOLLARS ONLY
Income Tax continued from Page 4	Number of	Days in Taxation Year		
Calculation of IDSBC Rate	Days after Dec. 31, 1998 a before Jan. 1, 2l	10tal Days	= + 75	.
	7.0% X	÷ 73	= + 75	<u> </u>
	Dec. 31, 1999 a before Jan. 1, 2	and 002 Total Days		,
	7.5% X	÷ 73]= + 77 /	4
	Days after Dec. 31, 2001 a before Jan. 1, 2	and Total Days		<i>,</i> ,
	8.0% X	÷ 73	_]= + 79	
IDSBC Rate for Taxation Year 75 + 77 + 79			= 78	4 • • • • • • • • • • • • • • • • • • •
Claim	X From 78 / %		= 70	•
Corporations claiming the IDSBC must complete the Surtax section to greater than the amount in 114 below.	elow if the corporation's taxable income (o	r if associated, the associa	ated group's ta	xable income) is
Surtax on Canadian-controlled private corp	orations (s.41.1)			
Applies if you have claimed the Incentive Deduction for Small Busines	•			
**Short Taxation Years - Special rules apply where the taxation year	r is less than 51 weeks for the corporation a	and/or any corporation ass	sociated with it	
Associated Corporation -The taxable income of associated corporataxation year end.	tions is the taxable income for the taxation	year ending on or before	the date of this	corporation's
** Taxable Income of the corporation	From 10	(or 20 if applicable)	+ 80	•
If you are a member of an associated group (✓) 81 (Ye	,			
Name of associated corporation (Canadian & foreign) (if insufficient space, attach schedule)	Ontario Corporations Tax Account No. (MOF) (if applicable)	Taxation Year End	**T (il	axable income loss, enter nil)
			+ 82	•
			+ 83 + 84	•
Aggregate Taxable Income 80 + 82 + 83 + 84, etc.			= 85	•
Number of Days in Taxation Year Days before				
Jan. 1, 2001 Total Days	+ 111 /			
Days after				
	+ 112			
Days after Dec. 31, 2001 and	112//			
before Jan. 1, 2003 Total Days				
280,000 X = 75 = 111] + 112] + 113	+ 113 + 1		- 114	•
(If negative, enter nil)			= 86	•
	Numbe	r of Days in Taxation Year		
	Days after Dec. 31, 1998 before Jan. 1, 1	and 2000 Total Days		
Calculation of Specified Rate for Surtax	4.67% X 74	÷ 73	= + 92 /	<u> </u>
Calculation of Specified Rate for Surtax	Days after Dec. 31, 1999 before Jan. 1.	÷ 73	= + 92	<u> </u>
Calculation of Specified Rate for Surtax	4.67% X	÷ 73 and 2002 Total Days ÷ 73	= + 92 /	<u> </u>
Calculation of Specified Rate for Surtax	4.67% X Days after Dec. 31, 1999 before Jan. 1, 1	÷ 73 and 2002		4 + 1 1 1 1 1 1 1 1 1 1 1 1 1 1 1 1 1 1
Calculation of Specified Rate for Surtax	Days after Dec. 31, 1999 before Jan. 1, 1, 2001 before Jan. 2, 200	÷ 73 and 2002 ÷ 73 Total Days ÷ 73 and 2003 Total Days	= + 93	4 + 1 1 1 1 1 1 1 1 1 1 1 1 1 1 1 1 1 1
Specified rate of surtax for Taxation Year 92 + 93 + 95		÷ 73 and 2002 ÷ 73 Total Days ÷ 73 and 2003 Total Days	= + 93 / = + 95 / = 94 /	4 + 1 1 1 1 1 1 1 1 1 1 1 1 1 1 1 1 1 1
Specified rate of surtax for Taxation Year 92 + 93 + 95 From 86	Days after Dec. 31, 1999 before Jan. 1, 176 Days after Dec. 31, 1999 before Jan. 1, 176 Days after Dec. 31, 2090 before Jan. 1, 176 Days after Dec. 31, 2001 before Jan. 1, 176 94 94 94	÷ 73 and 2002 ÷ 73 Total Days ÷ 73 and 2003 † 73 Total Days • 73	= + 93 / = + 95 / = 94 /	4 + 1 1 1 1 1 1 1 1 1 1 1 1 1 1 1 1 1 1
Specified rate of surtax for Taxation Year 92 + 93 + 95 From 86	Days after Dec. 31, 1999 before Jan. 1, 176 Days after Dec. 31, 1999 before Jan. 1, 176 Days after Dec. 31, 2090 before Jan. 1, 176 Days after Dec. 31, 2001 before Jan. 1, 176 94 94 94	÷ 73 and 2002 ÷ 73 Total Days ÷ 73 and 2003 † 73 Total Days • 73	= + 93 / = + 95 / = 94 / = 87	4 + 1 1 1 1 1 1 1 1 1 1 1 1 1 1 1 1 1 1

			DOLLARS ONLY
Addition	al Deduction for Credit Unions (s.51(4)) (Attach schedule)	. 110	•
Manufact	turing and Processing Profits Credit (M&P) (s.43)		
Eligible Canad and resource a federal T2 SC The whole of t	gible Canadian Profits from manufacturing and processing, farming, mining, logging and fishing carried on in Canada, as dian Profits from mining are the "resource profits from the mining operations", as determined for Ontario depletion purposes allowances but excluding amounts from sale of Canadian resource property, rentals or royalties. If you are claiming this cre H 27 including necessary changes for Ontario tax purposes (e.g. different C.C.A. claimed). The active business income qualifies as Eligible Canadian Profits if: a) your active business income from sources other than 1g, logging or fishing is 20% or less of the total active business income and b) the total active business income is \$250,000	s, after deducting edit, attach a cop	depletion y of the
			•
Eligible Cana Subtract:		+ 120	•
		110111	
Add: From 100	Adjustment for Surtax on Canadian-controlled private corporations • From 30	•	
Lesser of 56	or 121	+ 122	•
120 – 56	+ 122	= 130	•
Taxable Inco	me	+ From 10	•
Subtract:	Income eligible for the Incentive Deduction for Small Business Corporations (IDSBC)	- From 56	•
Add:		+ From 122	•
Subtract:	Taxable Income 10 X Allocation % to jurisdictions outside Canada	140	•
Subtract:	Amount by which Canadian and foreign investment income exceeds net capital losses	141	•
10 - 56 +	- 122 – 140 – 141	142	•
Claim	Lesser of 130 or 142 X From 30	160	•
*Note: Ontario	o Allocation for M&P Credit purposes may differ from 30 if Taxable Income is allocated to foreign jurisdictions. See speci	ial rules (s.43(1))	
Manufacti	uring and Processing Profits Credit for Electrical Generating Corporations	= [161]	•
	turing and Processing Profits Credit for Corporations that Produce Steam for uses other than the Generation of Electricity	= 162	
Note: The M&	P for corporations that generate electrical energy for sale, or produce steam for use in the generation of electrical energy for than the generation of electricity, has not yet received legislative authority at the time of printing. (Refer to guide.)		ce steam for sale
Credit for	r Foreign Taxes Paid (s.40)		
Applies if you	paid tax to a jurisdiction outside Canada on foreign investment income (Info.Bulletins 15-79 & 2739) (Attach schedule).	170	•
Applies if you	r Investment in Small Business Development Corporations (SBDC) have an unapplied, previously approved credit from prior years' investments in new issues of equity shares in Small Busin ortion may be carried forward indefinitely and applied to reduce subsequent years' income taxes. (Refer to the former Sma		
Corporations /	Act)	aimed 180	•
Subtotal	of Income Tax 40 - 70 + 100 - 110 - 160 - 161 - 162 - 170 - 180	= 190	•
continued o	n Page 7		

To determine if the Corporate Minimum Tax (CMT) is applicable to your Corporation, see *Determination of Applicability* section for the CMT on *Page 8*. If CMT is not applicable, transfer amount in 230 to Income Tax in *Summary* section on *Page 18*.

If CMT is not applicable for the current taxation year but your corporation has CMT Credit Carryovers that you want to apply to reduce income tax otherwise payable, then proceed to and complete the *Application of CMT Credit Carryovers* section part B, on *Page 8*.

OR

Determination of Applicability

Applies if either Total Assets 249 exceeds \$5,000,000 or Total Revenue 250 exceeds \$10,000,000.

* These amounts include the corporation's and associated corporations' share of any partnership(s) / joint venture(s) total assets and total revenue.

Short Taxation Years - Special rules apply for determining total revenue where the taxation year of the corporation or any associated corporation or any fiscal period of any partnership(s) / joint venture(s) of which the corporation or associated corporation is a member, is less than 51 weeks.

Associated Corporation - The total assets or total revenue of associated corporations is the total assets or total revenue for the taxation year ending on or before the date of the claiming corporation's taxation year end. * Total Assets of the corporation + 241 * Total Revenue of the corporation . If you are a member of an associated group (√) 242 Ontario Corporations Tax Account No. (MOF) (if applicable) Name of associated corporation (Canadian & foreign) * Total Assets Taxation Year Fnd * Total Revenue insufficient space, attach schedule • **+** 244 + 243 • **+** 246 + 245 + 248 + 247 240 + 243 + 245 + 247 etc. = 249 Aggregate of Total Assets 241 + 244 + 246 + 248 etc. Aggregate of Total Revenue = 250 If CMT is applicable to current taxation year, complete section Calculation: CMT below and Corporate Minimum Tax Schedules A through E on Pages 19, 20 and 21 of CT23. Calculation: CMT (Attach Schedule A: Calculation of CMT Base on Page 19.) CMT Base From 2135 If negative, enter zero Ontario Allocation 277 Subtract: Foreign Tax Credit for CMT purposes (Attach schedule) . - From 190 Subtract: Income Tax 280 Net CMT Payable (If negative, enter NIL on Page 18.) . . . If 280 is less than zero and you do not have a CMT credit carryover, transfer 230 from Page 7 to Income Tax Summary,on Page 18. is less than zero and you have a CMT credit carryover, complete A & B below. If 280 is greater than or equal to zero, transfer 230 to Page 18 and transfer 280 to Page 18, and to Schedule D: Continuity of CMT Credit Carryovers, on Page 21. **CMT Credit Carryover available** From 2307 Application of CMT Credit Carryovers Income Tax (before deduction of specified credits) + From 190 Subtract: Foreign Tax Credit for CMT purposes If 276 - 277 is negative, enter NIL in 290 290 Income Tax eligible for CMT Credit 300 **B.** Income Tax (after deduction of specified credits) 230 Subtract: CMT credit used to reduce income taxes 310 320 Transfer to page 18 If A & B apply, 310 cannot exceed the lesser of 230 300 and your CMT credit carryover available 2307 If only B applies, 310 cannot exceed the lesser of 230 and your CMT credit carryover available 2307

Capital Tax (Refer to Guide)

If your corporation is a Financial Institution (s.58(2)), proceed to page 14.

If your corporation is not a member of an associated group and/or partnership and (1) the Gross Revenue and Total Assets as calculated on Page 10 in $\boxed{480}$ and $\boxed{430}$ are both \$1,000,000 or less and the taxation year ends on or after January 1, 2000, or (2) the Gross Revenue and Total Assets as calculated on Page 10 in $\boxed{480}$ and $\boxed{430}$ are both \$1,500,000 or less and the taxation year ends on or after January 1, 2001, it is exempt from Capital Tax for the taxation year. A corporation that meets these criteria should disregard all other Capital Tax items (including the calculation of Taxable Capital). Enter NIL in $\boxed{550}$ on page 13 and complete the return from that point. All other corporations must compute their Taxable Capital in order to determine their Capital Tax payable.

Members of a partnership (limited or general) or a joint venture, must attach all financial statements of each partnership. The Paid-up Capital of each corporate partner must include its share of liabilities that would otherwise be included if the partnership were a corporation. If Investment Allowance is claimed, Total Assets

must be adjusted by adding the corporation's share of the partnership's Total Assets and by deducting investments in the partnership as it appears on the corporation's balance sheet, in addition to any other required adjustments (s.61(5)). Special rules apply to limited partnerships (Inf.B.15-79, Int.B.L-12 and Int.B.L-16)

Any assets and liabilities of a corporation that are being utilized in a joint venture must be included along with the corporation's other assets and liabilities when calculating its Taxable Paid-up Capital.

Special rules and rates apply to Non-Resident corporations (s.63, s.64 and s.69(3)).

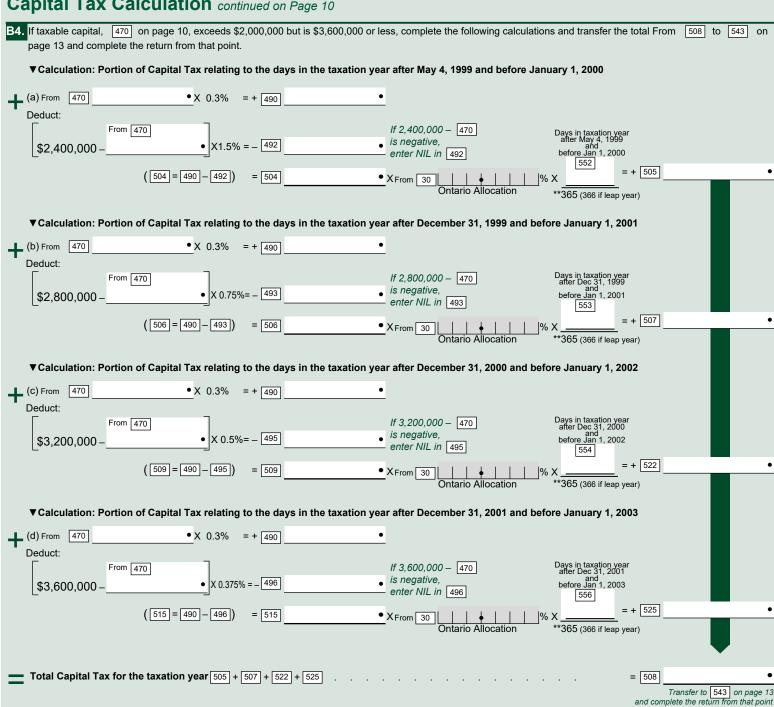
Paid-up Capital of Non-resident: Paid-up capital employed in Canada of a non-resident subject to tax by virtue of s.2(a) or (b), and whose business is not carried on solely in Canada is deemed to be the greater of (1) taxable Income in Canada divided by 8 percent or (2) total assets in Canada minus certain indebtedness in accordance with the provisions of s.63(1)(a).

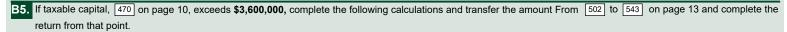
Paid-up capital		
Paid-up capital stock	+ 350	•
Retained earnings (if deficit, deduct)	± 351	•
Capital and other surpluses, excluding appraisal surplus (Inf.B.30-83)	+ 352	•
Loans and advances (Attach schedule)	+ 353	•
Bank loans	+ 354	•
Bankers acceptances	+ 355	•
Bonds and debentures payable	+ 356	•
Mortgages payable	+ 357	•
Lien notes payable	+ 358	•
Deferred credits (including income tax reserves, and deferred revenue where it would also be included in paid-up capital for the purposes of the large corporations tax)	+ 359	•
Contingent, investment, inventory and similar reserves	+ 360	•
Other reserves not allowed as deductions for income tax purposes (Attach schedule)	+ 361	•
Share of partnership(s) or joint venture(s) paid-up capital (Attach schedule(s))	+ 362	•
Subtotal	= 370	•
Subtract: Amounts deducted for income tax purposes in excess of amounts booked (Retain calculations. Do not Submit.) .	_ 371	•
Deductible R & D expenditures and ONTTI costs deferred for income tax if not already deducted for book purposes	_ 372	•
Total Paid-up Capital	= 380	•
Subtract: Deferred mining exploration and development expenses (s.62(1)(d))	_ 381	•
Net Paid-up Capital	= 390	•
Eligible Investments (Refer to guide) Attach computations and list of corporations' names and investment amounts. Short-term investments (bankers acceptances, commerci eligible for the allowance only if issued for a term of and held for 120 days or more prior to the year end of the investor corporation.	al paper, term deposits, etc.	.) are
Term deposits and investment certificates in foreign financial institutions for taxation years ending prior to December 15, 1999 (Refer to guide)	+ 400	•
Bonds, lien notes and similar obligations, (similar obligations, e.g. stripped interest coupons, applies to taxation years ending after October 30, 1998)	+ 402	•
Mortgages due from other corporations	+ 403	•
Shares in other corporations (certain restrictions apply) (Refer to guide)	+ 404	
Loans and advances to unrelated corporations	+ 405	
Eligible loans and advances to related corporations (certain restrictions apply) (Refer to guide)	+ 406	
Share of partnership(s) or joint venture(s) eligible investments (Attach schedule)	+ 407	•
Total Eligible Investments	= 410	•
continued on Page 10		

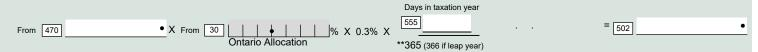
Capital Ta	ax continued on Page 9	CT23	Page 10 of	24
			DOLLARS C	ONLY
Total Assets				
Total Assets per ba	alance sheet	+ 420		•
Mortgages or other	liabilities deducted from assets	+ 421		•
~ ~	p(s)/joint venture(s) total assets (Attach schedule)	+ 422		•
· ·	nt in partnership(s)/joint venture(s)	_ 423		•
	ljusted	= 430		•
	nd 361 (if deducted from assets)	+ 440		•
Subtract: Amounts	in 371, 372 and 381	- 441		•
Subtract: Appraisal	surplus if booked	_ [442]		•
Add or Subtract: Ot	ther adjustments (specify on an attached schedule)	+ 443		•
Total Assets.		= 450		•
Investment A	Allowance ([410] ÷ [450]) x [390]	= 460		•
	nital [390] – [460]	= 470		•
	(as adjusted to include the share of any partnership(s)/joint venture(s) Gross Revenue) .			•
Total Assets (as	s adjusted)			•
Note: This vers	on of Capital Tax for all corporations except Financial Institusion (2001) of the CT23 may only be used for a taxation year that commenced on or after May			
(Financial Instituti	ions use calculations on page 14.)			
Important:	If the corporation is a family farm corporation, family fishing corporation or a credit un Institution, complete only Section A below.	iion that i	is not a Financial	ıl
o	If the corporation is NOT a member of an associated group and/or partnership, review calculations in Section B on pages 10 to 11 and select and complete the one specific subsect the corporation.			to
o	If the corporation IS a member of an associated group and/or partnership, complete Section D on page 12. If Section D is not applicable and complete the applicable subsection: either E1 or E2. Note: if the corporation is a member partnership, please refer to the guide for additional instructions before completing the capital	review Ser of a cor	ection E on page nnected	e 13
SECTION A				
	lies only if the corporation is a family farm corporation, a family fishing corporation or a credit union that	it is not a	Financial	
Enter NIL in 550 or	n page 13 and complete the return from that point.			
SECTION B				
This section app	lies if the corporation is NOT a member of an associated group and /or partnership			
B1. If the taxation that point.	year end is before January 1, 2001 and 430 and 480 are both \$1,000,000 or less, enter NIL in 550 on page 13	and compl	ete the return from	
B2. If the taxation	year end is after December 31, 2001 and 430 and 480 are both \$1,500,000 or less, enter NIL in 550 on page 13	and compl	ete the return from	

B3. If taxable capital 470 on page 10, is \$2,000,000 or less, enter NIL in 550 on page 13 and complete the return from that point.









** If floating taxation year, refer to guide.

SECTION C			
If the corporation is a member of an associated group and	d/or partnership, complet	te the following, and (√) 510 (Yes)
Taxable Capital			. + From 470
Name of associated corporation or related partners (Canadian & foreign) (if insufficient space, attach schedule)	Ontario Corporations Tax Account No. (MOF) (if applicable)	Taxation Year End	Taxable Capital
			+ 511
		_	+ 512
		_	+ 513
Aggregate Taxable Capitals 470 + 511 + 512 + 513, etc			. = 520
▼			If ⁵²⁰ is greater than \$2,000,000
	er than \$2,000,000 and the	•	
• prior to	o January 1, 2000 and 520	is less than \$2,400,000);
OR • after D	December 31, 1999 and be	fore January 1, 2001 ai	nd 520 is less than \$2,800,000;
OR • after D	December 31, 2000 and be	fore January 1, 2002 ar	nd [520] is less than \$3,200,000;
OR • after D	December 31, 2001 and be	fore January 1, 2003 ar	nd ⁵²⁰ is less than \$3,600,000;
the corporation	on must compute the follow	ring ratio before calcula	ting its Capital Tax in Section E.
	m 470	• ÷ From 520	• = 521
Note: 521 can	not exceed 1.00000		

SECTION D

This section applies if the corporation IS a member of an associated group and/or partnership whose AGGREGATE taxable capital, on this page, is \$2,000,000 or less.

Enter NIL in 550 on page 13 and complete the return from that point.

Capital Tax Calculation continued on Page 12

SECTION E This section applies if the corporation IS a member of an associated group and/or partnership whose AGGREGATE taxable capital, 520 on page 12, exceeds \$2,000,000. E1. If aggregate taxable capital 520 exceeds \$2,000,000 but is \$3,600,000 or less, complete the following calculations and transfer the total from 508 to 543 and complete the return from that point. ▼ Calculation: Portion of Capital Tax relating to the days in the taxation year after May 4, 1999 and before January 1, 2000 X 0.3% Deduct: From 521 492 From 520 If 2,400,000 - 520 Days in taxation year is negative, \$2,400,000 -X 1.5% X enter NIL in 492 From 30 504 (504 = 490 - 492) = + 505 Ontario Allocation **365 (366 if leap year) ▼Calculation: Portion of Capital Tax relating to the days in the taxation year after December 31, 1999 and before January 1, 2001 490 • X 0.3% Deduct: 493 If 2,800,000 - 520 is negative \$2,800,000 -X 0.75% X enter NIL in 493 and before Jan 1, 2001 From 30 506 (506 = 490 - 493) = + 507 Ontario Allocation **365 (366 if leap year) ▼ Calculation: Portion of Capital Tax relating to the days in the taxation year after December 31, 2000 and before January 1, 2002 490 From 470 (c) • X 0.3% Deduct: From 520 From 521 495 If 3,200,000 - 520 is negative, \$3,200,000 -X 0.5% X enter NIL in 495 and before Jan 1, 2002 From 30 509 557 (509 = 490 - 495) = + 522 Ontario Allocation **365 (366 if leap year) ▼Calculation: Portion of Capital Tax relating to the days in the taxation year after December 31, 2001 and before January 1, 2003 From 470 490 X 0.3% Deduct: *If* 3,600,000 - 520 From 520 From 521 496 is negative. \$3,600,000 -X0 375%X enter NIL in 496 and before Jan 1, 2003 515 From 30 556 (515 = 490 - 496) Ontario Allocation **365 (366 if leap year) Total Capital Tax for the taxation year 505 + 507 + 522 + 525 = 508 Transfer to 543 and complete the return from that point E2. If the aggregate taxable capital 520 on page 12, exceeds \$3,600,000 complete the following calculation and transfer the amount from 502 to 543 on this page, and complete the return from that point. From 470 = + 502 **365 (366 if leap year) Transfer to 543 and complete the return from that point ** If floating taxation year, refer to guide. = 543 Capital Tax before application of specified credits Subtract: Specified Tax Credits applied to reduce capital tax payable (Refer to guide) 546 **Capital Tax** 543 546 = 550 Transfer to Page 18 Continued on Page 14

Calculation of Capital Tax for Financial Institutions

Calculation of Capital Tax for Financial institutions	
I.1. Credit Unions only	
For taxation years commencing after May 4, 1999 enter NIL in 550 on page 13, and complete the return from that point.	
I.2. Other than Credit Unions	
(Retain details of calculations for amounts in boxes 565 and 570 . Do not submit with this tax return.)	
Days in taxation year **365 (366 if leap year) = Lesser of adjusted TPUC and Basic Capital Amount in accordance with Division B.1 **365 (366 if leap year) =	+ 569 •
Days in taxation year **X 571 X From 30	+ 574
Capital Tax for Financial Institutions – other than Credit Unions (before Sections II) 569 + 574	= 575
** If floating taxation year, refer to guide.	
II. Small Business Investment Tax Credit	
(Retain details of eligible investment calculation and, if claiming an investment in CSBIF, retain the original letter approving	
the credit issued in accordance with the Community Small Business Investment Fund Act. Do not submit with this tax return.)	_ [585]
Allowable Credit for Eligible Investments <i>(Attach schedules)</i> Financial institutions: Claiming a tax credit for investment in Community Small Business Investment Fund (CSBIF)?(✓) Yes	_ [500]
Capital Tax - Financial Institutions 575 - 585	= 586 Transfer to 543 on Page 13
Premium Tax (s.74.2 & 74.3) (Refer to guide)	
(1) Uninsured Benefits Arrangements	= 588
Applies to Ontario-related uninsured benefits arrangements.	
(2) Unlicensed Insurance (enter premium tax payable in 588 and attach a detailed schedule of calculations. If subject to tax under (1) above, add both taxes together and enter total tax in 588.) Applies to Insurance Brokers and other persons placing insurance for persons resident or property situated in Ontario with unlicensed insurers.	
Deduct: Specified Tax Credits applied to reduce premium tax (Refer to guide)	_ [589]
Premium Tax 588 - 589	= 590 Transfer to page 18

Reconcile net income (loss) for federal income tax purposes with net income (loss) for Ontario purposes if amounts differ

Net Income (loss) for federal income tax purposes, per federal T2 SCH 1	± 600 Transfer to Page 16
Add:	
Federal capital cost allowance	•
Federal cumulative eligible capital deduction	•
Ontario taxable capital gain	•
Federal non-allowable reserves. Balance beginning of year	•
Federal allowable reserves. Balance end of year	•
Ontario non-allowable reserves. Balance end of year	•
Ontario allowable reserves. Balance beginning of year	•
Federal exploration expenses (e.g. CEDE, CEE, CDE, COGPE)	•
Federal resource allowance	•
Federal depletion allowance	•
Federal foreign exploration and development expenses	•
Management fees, rents, royalties and similar payments to non-arms' length non-residents ▼	
Number of Days in Taxation Year Days before May 2, 2000 Total Days 612 • x 5/15.5 x Days after may 1, 2000 and before Jan. 1, 2001 Total Days 612 • x 5/14.5 x Days after Dec. 31, 2000 Total Days 612 • x 5/14.0 x Days after Dec. 31, 2000 Total Days Total add-back amount for Management fees, etc. 630 + 631 + 632 = Federal allowable business investment loss + 620 Total of other items not allowed by Ontario but allowed federally (Attach schedule) + 614	•
Subtotal of Deductions 601 to 614 + 620	▼ ► 640 Transfer to Page 16

Reconcile net income (loss) for federal income tax purposes with net income (loss) for Ontario purposes if amounts differ continued from Page 15

DOLLARS ONLY

Net Income (loss) for federal income t	tax purposes, per federal T2 S	SCH 1			
Subtotal of Additions					From = 640
					<u> </u>
Deduct:					
Ontario capital cost allowance.			. +	650	•
Ontario cumulative eligible capital	deduction		. +	651	•
Federal taxable capital gain			. +	652	•
Ontario non-allowable reserves. B	Balance beginning of year .		. +	653	•
Ontario allowable reserves. Balan	ice end of year		. +	654	•
Federal non-allowable reserves. E	Balance end of year		. +	655	•
Federal allowable reserves. Balan	nce beginning of year		. +	656	•
) (Retain calculations. Do not submi	it.) +	657	•
Ontario depletion allowance			. +	658	•
Ontario resource allowance .			. +	659	•
Ontario research and developmen	nt super allowance (Attach sc	hedule)	. +	660	•
Government Assistance relating to	•	,			
		result of the Federal 2000 Budget	. +	674	<u> </u>
Ontario current cost adjustment (A	Attach schedule)		. +	661	<u>•</u>
Ontario New Technology Tax In Applies only to those corporations	centive (ONTTI) Gross-up s whose Ontario allocation is	less than 100 % in the current taxat	ion yea	ar.	
Capital Cost Allowance (Ontario) intellectual property deducted in the	(CCA) on prescribed qualifying the current taxation year	9 662	•		
ONTTI Gross-up deduction calc	culation:				
Gross-up of	CCA 7				
From	X 100				
From 3	30	- From 662	• =	663	•
	Ontario Allocation				
Workplace Child Care Tax Incer	ntive: (Applies to qualifying	expenditures incurred after May 5,	1998.)		
	665	• X 30% X 100	7_	666	•
Qualifying expenditures:	000	From 30	- -	[000]	
	L	Ontario Allocation	<u> </u>		
Workplace Accessibility Tax Inc	centive: (Applies to qualifyi	ng expenditures incurred after July	1, 1998	3.)	
	667	• X 100% X 100	T =	668	•
Qualifying expenditures:		From 30	7		
		Ontario Allocation			
Number of Employees accomm	odated 669				
Ontario School Bus Safety Tax buses made within the 3 year peri	Incentive (OSBSTI): (Application of the commencing after May 4,	es to the eligible acquisition of school 1999.) <i>(Refer to guide)</i>	ol		
	670	• X 30% X 100	=	671	•
Qualifying expenditures:		From 30			
		Ontario Allocation			
Educational Technology Tax Inc	centive: (Applies to qualifying	ng amounts incurred after May 2, 20	(.00 T		
O life ii	672	• X 15% X 100	_ =	673	<u>•</u>
Qualifying expenditures:		From 30	_		
Ontario allowable business inve	estment loss		. +	678	•
Total of other deductions allowe	ed by Ontario (Attach schedu	(e)	+	664	
				004	•
Subtotal of Deductions 650	to [660] + [674] + [661] + [663]	+ 666 + 668 + 671 + 673 + 678 + 6	564 =		<u>•</u> ▶ [680]
Net income (loss) for Or	ntario Purposes	600 + 640 - 680			= [690]

Continuity of Losses Carried Forward

		Non-Capital Losses (1)	Total Capital Losses (9) (10)	Farm Losses	Restricted Farm Losses	Listed Personal Property Losses	Limited Partnership Losses (6)
Balance	at Beginning of Year	700 (2)	710 (2)	720 (2)	730	740	750
Add:	Current year's losses (7)	701	711	721	731	741	751
	Losses from predecessor corporations (3)	702	712	722	732		752
Subtotal		703	713	723	733	743	753
Subtract	Utilized during the year to reduce taxable income	704	715 (4)	724	734 (4)	744 (4)	754 (4)
	Expired during the year	705		725	735	745	
	Carried back to prior years to reduce taxable income (5)	706 (2) to Page 18	716 (2) to Page 18	726 (2) to Page 18	736 (2) to Page 18	746	
Subtotal		707	717	727	737	747	757
Balance	at End of Year	709 (8)	719	729	739	749	759

Notes:

- (1) Non-capital losses include allowable business investment losses, fed.s.111(8)(b), as made applicable by s.34.
- (2) Where acquisition of control of the corporation has occurred, the utilization of losses can be restricted. See fed.s.111(4) through 111(5.5),as made applicable by s.34.
- (3) Include whether losses on amalgamation (fed.s.87(2.1) and s.87(2.11)) and/or wind-up (fed.s.88(1.1) and 88(1.2)), as made applicable by s.34.
- (4) To the extent of applicable gains/income/at-risk amount only.
- (5) Generally a three year carry-back applies. See fed.s.111(1) and fed.s.41(2)(b), as made applicable by s.34.
- (6) Where a limited partner has limited partnership losses, attach loss calculation for each partnership.

- (7) Include amount from 11 if taxable income is adjusted to claim unused foreign tax credit for federal purposes.
- (8) Amount in 709 must equal total of 829 + 839.
- (9) Total Capital Losses for a year is the excess of 100% of the Capital Losses in the taxation year minus 100% of the Capital Gains (less any reserves) in the taxation year. Total Capital Losses is before the inclusion rate has been applied.
- (10) In the 2001 CT23 this column now refers to Total Capital Losses (100% of loss), whereas previously the column referred to Net Capital Losses (75% of loss or after the inclusion rate has been applied). Loss amounts that are not carried at 100% of the loss must be grossed back up to 100% by multiplying the balance by 1.333333. No adjustment is required where losses are carried at 100% of the loss amount.

Analysis of Balance by Year of Origin

	f Origin rear first) month	day	Non-Capital Losses	Non-Capital Losses of Predecessor Corporations	Total Capital Losses from Listed Personal Property only (9) (10)	Farm Losses	Restricted Farm Losses
800						850	870
801						851	871
802						852	872
803			820	830	840	853	873
804			821	831	841	854	874
805			822	832	842	855	875
806			823	833	843	856	876
807			824	834	844	857	877
808			825	835	845	858	878
809			826	836	846	859	879
Total			829	839	849	869	889

Request for Loss Carry-Back (s.80(16))

Applies to corporations requesting a reassessment of the return of one or more previous taxation years under s.80(16) with respect to one or more types of losses carried back.

- If, after applying a loss carry-back to one or more previous years, there is a balance of loss available to carry forward to a future year, it is the corporation's responsibility to claim such a balance for those years following the year of loss within the limitations of fed.s.111, as made applicable by s.34
- Where control of a corporation has been acquired by a person or group of persons, certain restrictions apply to the carry-forward and carry-back provisions of losses under fed.s.111(4) through 111(5.5), as made applicable
- · Refunds arising from the loss carry-back adjustment may be applied by the Minister of Finance to amounts owing under any Act administered by the

- · Any late filing penalty applicable to the return for which the loss is being applied will not be reduced by the loss carry-back.
- The application of a loss carry-back will be available for interest calculation purposes on the day that is the latest of the following:
 - 1) the first day of the taxation year after the loss year.
 - 2) the day on which the corporation's return for the loss year is delivered to the Minister, or
 - 3) the day on which the Minister receives a request in writing from the corporation to reassess the particular taxation year to take into account the deduction of the loss.
- If a loss is being carried back to a **predecessor corporation**, enter the predecessor corporation's account number and taxation year end in the spaces

Ministry of Finance.	provided under Application of Losses below.						
Application of Losses	Non-Capital Losses	Total Capital Losses	Farm Losses	Restricted Farm Losses			
Total amount of loss	910	920	930	940			
Deduct: Loss to be carried back to preceding taxation years and applied to reduce taxable income Predecessor Ontario Corporation's Tax Account No. (MOF) Tax Account No. (MOF) Tax Account No. (MOF)							
i) 3 rd preceding 901	911	921	931	941			
ii) 2 nd preceding	912	922	932	942			
iii) 1st preceding	913	923	933	943			
Total loss to be carried back	From 706	From 716	From 726	From 736			
Balance of loss available for carry-forward	919	929	939	949			
Summary	Certifica	tion					
Income tax	return, includin	zed signing officer of t g all schedules and st	atements filed with o	or as part of this			
Corporation Minimum Tax + From 280	return and that	CT23 return, has been examined by me and is a true, correct and complete return and that the information is in agreement with the books and records of the corporation. I further certify that the financial statements accurately					
Capital Tax	reflect the finan	reflect the financial position and operating results of the corporation as required under section 75 of the Corporations Tax Act. The method of computing income for this taxation year is consistent with that of the previous year, except as specifically disclosed in a statement attached. Name (please print)					
Premium Tax	• previous year, e						
Total Tax Payable	•						
Subtract: Payments	Title						
Capital Gains Refund (s.48) – 965	<u> </u>						
Qualifying Environmental Trust Tax Credit (Refer to guide) – 985	Full Residence	Address					
Specified Tax Credit (Refer to guide) – 955	•						
Balance	·						
If payment due Enclosed * 990							
If overpayment: Refund (Refer to guide) = 975							
Apply to year month day 980 (includes credit interes			Date				
*Make your cheque (drawn on a Canadian financial institution) or a money order in Canadian funds, payable to the MINISTER OF FINANCE and print your Ontario Corporation's Tax Account No. (MOF) on the back of cheque or money order.	Note: Section 7	6 of the Corporations		nalties for making			

false or misleading statements or omissions.

Page 19 of 24

Corporate Minimum Tax - Schedule A: Calculation of CMT Base



DOLLARS ONLY

Calculation of Civil Dase		
Banks - Net income/loss as per report accepted by Superintendent of Financial Institutions under the Bank Act (Canada), adjusted so consolidation/equity methods are not used.	s (SFI)	
Net Income/Loss (unconsolidated, determined in accordance with GAAP)		2100
Subtract (to the extent reflected in net income/loss):		
Provision for recovery of income taxes	+ 2101	
Provision for deferred income taxes (credits)		
Equity income from corporations		
Share of partnership(s)/joint venture(s) income		
Dividends received/receivable deductible under fed.s.112		
Dividends received/receivable deductible under fed.s.113		
Dividends received/receivable deductible under fed.s.83(2)		
Federal Part VI.1 tax paid on dividends declared and paid after May 5, 1997, under fed.s.191.1(1)	<u>—</u>	
and paid after May 5, 1997, under fed.s.191.1(1)		- 2109
Add (to extent reflected in net income/loss):		
Provision for current taxes		
Provision for deferred income taxes (debits).		
Equity losses from corporations		
Share of partnership(s)/joint venture(s) losses		
Dividends that have been deducted to arrive at net income per Financial S Applies to dividends that have been declared and paid after May 5, 1997.	tatements.	
(excluding dividends under fed.s.137(4.1))	s.37.4(1.1) + 2114	
Subtotal	= •▶	2115
Add/Subtract:		
Amounts relating to s.57.9 election/regulations for disposals etc. of property for co	urrent/prior years	
** Fed.s.85	• or – 2117	
** Fed.s.85.1	• or – 2119	
** Fed.s.97	• or – 2121	
** Amounts relating to amalgamations (fed.s.87) as prescribed in regulations for current/prior years + 2122	• or – 2123	
	01 - 2120	
** Amounts relating to wind-ups (fed.s.88) as prescribed in regulations for current/prior years + 2124	• or – 2125	
** Amounts relating to s.57.10 election/regulations for replacement re fed.s.13(4), 14(6) and 44 for current/prior years + 2126	• or – 2127	
Interest allowable under ss. 20(1)(c) or (d) of ITA to the extent not otherwise deducted in determining CMT adjusted net income	- [2150]	
otherwise deducted in determining CMT adjusted net income		
Subtotal (Additions)		- 2128
Subtotal (Subtractions)		_ 2129
** 0.11		0400
** Other adjustments		2130
Subtotal ± 2100 - 2109 + 2115 + 2128 - 2129 ± 2130		= 2131
** Share of partnership(s)/joint venture(s) adjusted net income/loss		2132
Adjusted net income (loss) (if loss, transfer to $\boxed{2202} in Schedule B: Continuity of the second second$	FCMT Losses Carried Forward, Page 20.)	2133
Deduct: * CMT leases are 4004 leas	+ From 2210	
Deduct: * CMT losses: pre-1994 Loss		
* CMT losses: other eligible losses		
* CMT losses applied cannot exceed adjusted net income or increase a loss	<u> </u>	_ 2134
** Retain calculations. Do not submit with this tax return.		
OMT D		0425
CMT Base		2135

Corporate Minimum Tax (CMT)



DOLLARS ONLY

Schedule B: Continuity of CMT Losses Carried Forward

Balance	at Beginning of year (1), (2)	+ 2201
Add:	Current year's losses	
	Losses from predecessor corporations on amalgamation (3)	
	Losses from predecessor corporations on wind-up (3)	
	Amalgamation (√) 2205 Yes Wind-up (√) 2206 Yes	
Subtotal	· · · · · · · · · · · · · · · · · · ·	▶+ <u>2207</u>
Adjustmen	its (attach schedule).	± 2208
CMT los	ses available	= [2209]
Subtract	t:Pre-1994 loss utilized during the year to reduce adjusted net income	
	Other eligible losses utilized during the year to reduce adjusted net income (4) + 2211	
	Losses expired during the year	•
Subtotal		P → 2213
Balance	s at End of Year (5) 2209 - 2213	= 2214
Notes:		
(4) Dec 4	2004 OMT least (a.e. a. 57.4/4)) should be included in the belower of	11.6

- Pre-1994 CMT loss (see s.57.1(1)) should be included in the balance at beginning of the year. Attach schedule showing computation of pre-1994 CMT loss.
- (2) Where acquisition of control of the corporation has occurred, the utilization of CMT losses can be restricted. (see s.57.5(3) and a 57.5(7))
- (3) Include and indicate whether CMT losses are a result of an amalgamation to which fed.s.87 applies and/or a wind-up to which fed.s.88(1) applies. (see s.57.5(8) and s.57.5(9))
- (4) CMT losses must be used to the extent of the lesser of the adjusted net income 2133 and CMT losses available 2209.
- (5) Amount in 2214 must equal sum of 2270 + 2290.

Schedule C: Analysis of CMT Losses Year End Balance by Year of Origin

For a pre-1994 loss, use the date of the last taxation year end before your corporation's first taxation year commencing after 1993.

		of Origin year first) month	day	CMT Losses of Corporation	CMT Losses of Predecessor Corporations
2240				2260	2280
2241		1 1 1		2261	2281
2242		<u> </u>		2262	2282
2243				2263	2283
2244		<u> </u>		2264	2284
2245		<u> </u>		2265	2285
2246				2266	2286
2247				2267	2287
2248				2268	2288
2249				2269	2289
To	tals			2270	2290

The sum of amounts 2270 + 2290 must equal amount in 2214.

Page 21 of 24

Corporate Minimum Tax (CMT)



Schedule D: Continuity of CMT Credit Carryovers

Balance at Beginning of year (1)	+ 2301	•
Add: Current year's CMT Credit (280 on page 8. If negative, enter NIL)		
Subtotal	+ 2305	•
Adjustments (Attach schedule).	± 2306	•
CMT credit carryover available 2301 + 2305 ± 2306	= 2307	Transfer to Page 8
Subtract: CMT Credit utilized during the year to reduce income tax (Page 8) + From 310 CMT Credit expired during the year	2309	
Balances at End of Year (3) 2307 - 2309	= 2310	•

Notes:

- (1) Where acquisition of control of the corporation has occurred, the utilization of CMT credits can be restricted. (see s.43.1(5))
- (2) Include and indicate whether CMT credits are a result of an amalgamation to which fed.s.87 applies and/or a wind-up to which fed.s.88(1) applies. (see s.43.1(4))
- (3) Amount in 2310 must equal sum of 2370 + 2390.

Schedule E: Analysis of CMT Credit Carryovers Year End Balance by Year of Origin

	Year of Ori (oldest year		CMT Credit Carryovers of Corporation	CMT Credit Carryovers of Predecessor Corporation(s)
2340			2360	2380
2341			2361	2381
2342			2362	2382
2343	<u> </u>		2363	2383
2344	<u> </u>		2364	2384
2345			2365	2385
2346			2366	2386
2347			2367	2387
2348			2368	2388
2349			2369	2389
Totals	S		2370	2390

The sum of amounts 2370 + 2390 must equal amount in 2310.

Schedule F:

Summary of Co-operative Education Tax Credit Claimed

CT23 Schedule F & G Page 22 of 24



DOLLARS ONLY

Complete a separate entry for each student work placement which ended during the corporation's taxation year. The tax credit is for co-op work placements commencing after July 31, 1996 and leading-edge technology work placements commencing after December 31, 1997. A work placement is generally considered to be a full-time work assignment for up to 4 months in duration.

Example: If a corporation, with a December 31, 2000 taxation year end, hires an eligible student from September 1, 2000 until April 30, 2001, this would be

considered 2 work placements. The first work placement is September 1, 2000 to December 31, 2000 and would be claimed in the 2000 taxation year. The second placement is January 1, 2001 to April 30, 2001 and must be claimed in the 2001 taxation year.

Name of University/College and Education Program	Name of Student	Social Insurance No. of Student	Work Placement S and End Dates		Eligible Costs of Placement (ECP)	*Credit Claimed (See notes below) (max. \$1,000
			year month	day	(23.)	per work placement)
			То			
			From	<u> </u>		
			То		_	
			From	<u> </u>		
			То	<u> </u>	-	
If insufficient space, attach schedule					5774	5798
				Totals	5 2774	3790
Note: Enter corporation's salaries & w	ages paid in the preceding taxation y	year A \$	<u>•</u>		Transfer to 192 F	L Page 7 of the Tax Return
If A is \$600,000 or greater use 10%	. If A is \$400,000 or less use 15%	, 0.				
If A is over \$400,000 but less than \$	\$600,000 use the following formula to	o calculate the rate: Rate	= .15 – [.05 (From A		- \$400,00	00) ÷ \$ 200,000]
Indicate rate used: %.	Credit claimed equals ECP multip	olied by rate.				
Complete a separate entry for each go has worked full-time for a minimum of hires commencing after May 6, 1997 to only be claimed once. Example: A taxpayer, with a Decer otherwise eligible graduate on June 1 2001 at a salary of \$3,500 per month. Qualifying Employment	a six-month period. This credit applifor a maximum credit of \$4,000 each mber 31, 2000 taxation year end, , 2000 who is still employed on Deca	ies to new claim for e during the year in wh hires an ember 31,	taxation year was \$700,0 ach graduate employed. 2000 taxation year, the tich the first 12 months of 12 months. In the above ear. The credit claimed is employment (10% x \$3,50).	Although axpayer employm example the lesse	the graduate is em must claim the full of nent falls or when en the credit must by er of 10% of salary	ployed for 7 months credit in the taxation mployment is ended claimed in the 2007
Name of University/College and Date Program Completed	Name of Graduate	Social Insurance No. of Graduate	Employment Peri	od	Qualified Eligible Expenditures	*Credit Claimed (See notes below) (max. \$4,000
			year month	day	(QEE)	per graduate)
			From			
			То		<u> </u> -	
			From			
			То		-	
If insufficient space, attach schedule				<u> </u>	6574	6598
				Totals		
Note: Enter corporation's salaries & w If \boxed{A} is \$600,000 or greater use 10%			<u> </u>		Transfer to 195	Page 7 of the Tax Return
	\$600,000 use the following formula to		= 15 - [05 / From 🔼		• - \$400.00	00) ÷ \$ 200,000]
	Credit claimed equals QEE multipl		10 – [.00 (FIOIII A]		- φ+ου,υυ	
Total Number of Graduates					= 6596	
Total Number of Graudates				•		age 7 of the Tax Return

Schedule A: Information on Ontario Corporations

MGS Schedule A

(Corporations that are incorporated, continued or amalgamated under the *Ontario Business Corporations Act*)



Page 23 of 24

o submit additional Director or Officer Information, please photocopy this page and attach the completed schedules with your return.										
			ı	denti	fication					
Corporation's Legal Name (including	punctuation)				Ontario	Ontario Corporation No.(MGS) Date of Incorporation or Amalgamation				
						1 1	1 1		year	month day
			Director	/Offic	or Informat	on				
			Director	/Onic	er Informat	ion				
Full Name and Address for Ser	vice:	15	irot Nama		Middle	Nama(a)	<u> </u>			
Last Name			irst Name		Middle	Name(s))			
Street Number and Name					Suite					
City/Town/Village		P	rovince/State	;	Countr	у		Postal/Zip Code		
Director					Of	ficer				
Are you a Canadian resident? (Applies to directors of	Indicate the	• •	t period for ea	ach of th	ŭ			C	ther Titles	(please specify):
business corporations only)	١	year	te Appointed month	day	year V	Ceased month	day	Chair		Chief Executive Officer
Yes No	President				1 1 1		1	Chair Pe	ın	Chief Financial Officer Chief Information Officer
Date Elected	Secretary	1 1						Chairwo		Chief Operating Officer Chief Administrative
year month day	Treasurer	1 1						☐ Vice-President ☐ Officer☐ Assistant Secretary ☐ Comptr		☐ Comptroller
Date Ceased	Comoral			- 1			-	Assistant Treasurer Authori		— Authorized Signing
year month day	General Manager							Chief Ma	-	Authorized Signing Officer
	Other (specify)		<u> </u>						ng Director	Other (untitled)
			Director	/Offic	er Informat	ion				
Full Name and Address for Ser	vice.		Director	/OIIIC	er imormat	1011				
Last Name	VICE.	lF.	irst Name		Middle	Name(s))			
			industrialité (industrialité(é)							
Street Number and Name		\\\\\\\\\			Suite					
City/Town/Village		P	rovince/State)	Countr	у			Postal/Zip	Code
Director					Of	ficer				
Are you a										
Canadian resident?	Indicate the		t period for ea	ach of th	_			C	ther Titles	(please specify):
(Applies to directors of business corporations only)	١	year	e Appointed month	day	year (Ceased month	day	Chair		Chief Executive Officer
Yes No	Bus aldend	ycai	Inionar	uay	year	Inontal	day	Chair Pe		Chief Financial Officer Chief Information Officer
	President		<u> </u>					Chairwo		Chief Operating Officer
Date Elected	Secretary	1 1						Vice-Ch		Chief Administrative Officer
year month day Treasurer		1 1		- '				Vice-Pre	t Secretary	Comptroller
Date Ceased			<u> </u>						t Treasurer	— Authorized Signing
year month day	General Manager							Chief Ma	-	Authorized Signing Officer
	Other (specify)							Executive Director Managing Director Other		Other (untitled)

Note: Sections 13 and 14 of the Corporations Information Act provide penalties for making false or misleading statements or omissions.

Schedule K:

Information on Foreign Business Corporations

(Corporations that are incorporated, continued or amalgamated in a jurisdiction outside Canada)

MGS

Schedule K

Page 24 of 24

Only one Schedule K may be submitted. Please DO NOT photocopy.

	Identificat	ion							
Corporation's Legal Name (including punctuation)		Ontario Corporation No.(MGS) D	ate of Incorporation or Amalgamation						
			year month day						
	Chief Officer/Manage	or Information							
Chief Officer/Manager Information Name and Office Address of the Chief Officer/Manager in Ontario: Not Applicable									
Last Name	First Name	Middle Name(s)							
Street Number and Name		Suite							
City/Town/Village	Province	Country	Postal Code						
Indicate the appointment period for the position of C	Chief Officer/Manager:	Date Appointed year month day	Date Ceased year month day						
Indicate the appointment period for the position of C	oniei Onicei/ivianagei.								
	L								
	Agent for Service I	nformation							
Indicate if the Agent for Service is an individual or a	a corporation:								
Please check ☑ box if applicable ☐ Individua									
Agent's Last Name	First Name	Middle Name(s)							
Street Number and Name		Suite							
City/Town/Village	Province	Country	Postal Code						
Standard Standard Standard			Ontario Corporation No.						
Please check box if applicable	ion								
Corporation Manne (including purictuation)									
Care Of									
Cale Oi									
Street Number and Name		Suite							
City (Tayon A (ill a ma	Desvises	Course trans	Death Code						
City/Town/Village	Province	Country	Postal Code						

Note: Sections 13 and 14 of the Corporations Information Act provide penalties for making false or misleading statements or omissions.